## **MODEL CK100 Conversion Kit**

## **ASSEMBLY AND INSTRUCTION MANUAL**


## **Parts List**

2 - Adjustable Tubes


2 - Mounting Blocks

## **Hardware Pack**


14-#10 x 1-1/4" screw



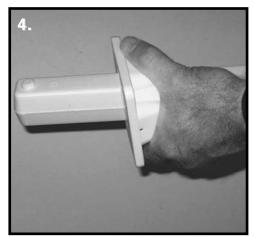
7000B Ladder




Lay ladder on side, using a hacksaw cut both outside ladder rails under deck platform.



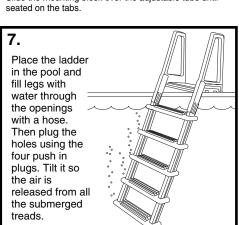
Trim inside of handrails.

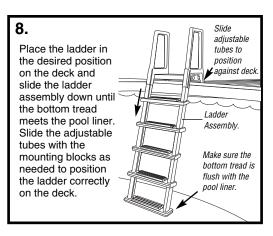


Slide the mounting block over the adjustable tube until



Slide adjustable tube into ladder rails.







Complete 6000B In Pool Ladder



97 Witmer Road North Tonawanda, NY 14120-2421 Toll Free U.S. 866-396-2968 Tel: 716-283-1826 / FAX: 716-283-3249 www.conferladders.com